

R principal-seniorknagar@kkwagh.edu.in www.asck.kkwagh.edu.in



# **Feedback Analysis** AY-2018-19



(02550)257291

principal-seniorknagar@kkwagh.edu.in

www.asck.kkwagh.edu.in

# Feedback Analysis Report

### Academic Year 2018-19

In order to ensure the growth of the institution, the department head of the college collected feedback from all its stakeholders (students, teachers' employers and alumni). A total **3,047** number of responses were collected. The analysis was done and the results were analyzed, summarized and evaluated.

Student feedback was taken on the curriculum designed by Savitribai Phule Pune University, Pune. The feedback received from students was quite positive. The feedback received from the alumni was extremely positive to the teaching-learning process. The overall feedback from employers shows that they are extremely satisfied with the college facilities, development and growth. And the feedback received from teacher's shows that they give a positive response about curriculum designed by curriculum.



PAL

Karmaveer Kakasaheb Wagh Education Society's Karmaveer Kakasaheb Wagh Arts, Commerce, Science & Computer Science College, Kakasahebaagar, Tat, Niphad, Dist, Nashik-422 309



(02550)257291

principal-seniorknagar@kkwagh.edu.in

() www.asck.kkwagh.edu.in

# **Action Taken Report**

# Academic Year 2018-19

- Placement training should be given to the students with the help of placement cell.
- By improving the quality of teaching Teachers conducted lectures using PPT, ICT tools and Smart boards.
- By the students' requirement Water Purifier Installed.
- Organize various competitive exam guidance lectures.
- Provides reference books by the student's requirements.
- College organized Faculty Development Program for teaching staff.
- Renovation of classrooms was implemented.



PRINCIPAL Admaveer Kakasaheb Wagh Education Society's Karmaveer Kakasaheb Wagh Arts, Commerce, Science & Computer Science College, Cakasahebnagar, Tal, Niphad, Dist, Nashik-422-388 -



K.K. Wagh Education Society's

K.K. Wagh Arts, Commerce, Science & Computer Science College

Kakasaheb Nagar, Tal:-Niphad, Dist:-Nashik-422308

(02550)257291

Principal-seniorknagar@kkwagh.edu.in

www.asck.kkwagh.edu.in

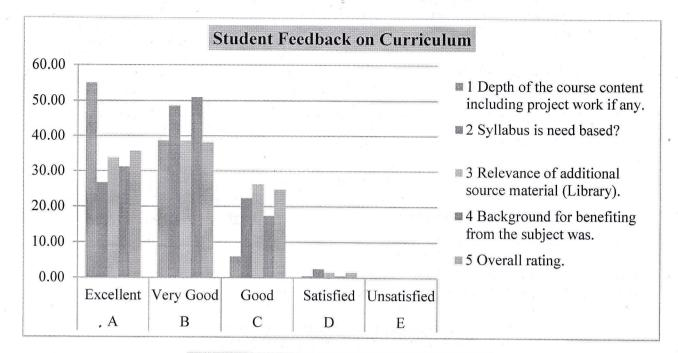
# Annual Analysis Report Academic Year: - 2018-2019 Department of Computer Science Student Feedback on Curriculum

Students' opinions on the course curriculum has collected as per suggested by the Savitribai Phule Pune University, Pune. On the basis of the student responses, the analysis was conducted near about 202 students. The details are as follows:

Que.						
No.	Parameters			% of Stude	ents	
×		A	В	С	D	Ε
•			Very	*		
		Excellent	Good	Good	Satisfied	Unsatisfied
1	Depth of the course content		0			н.
	including project work if					
	any.	54.95	38.61	5.94	0.50	0.00
2	Syllabus is need based?	26.73	48.51	22.28	2.48	0.00
3	<b>Relevance of additional</b>					
	source material (Library).	33.66	38.61	26.24	1.49	0.00
4	Background for benefiting		2			
	from the subject was.	31.19	50.99	17.33	0.50	0.00
5	Overall rating.	35.64	38.12	24.75	1.49	0.00
	Average Percentage=	36.44	42.97	19.31	1.29	0.00
	and the second secon					

As per Student's feedback on Syllabus designed by SPPU. The Students rated as excellent by the average 36.44%, 42.97% as Very Good, 19.31% as good, 1.29% as Satisfied and 0% as Unsatisfied.





# **Teacher's Feedback on Curriculum**

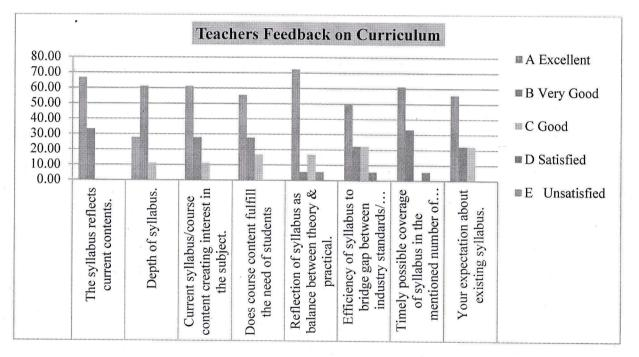
The Teachers are the most important and supported Stakeholders of the Higher Education system. The interest and participation of Teachers at all levels in both Internal Quality Assurance Cell and external quality assurance have to play vital role. We have collected **18** feedbacks from our Teachers on Curriculum designed by SPPU, Pune.

Que.					% of Tea	icher	
No.	Parameters		A Excellent	B Very Good	C Good	D Satisfied	E Unsatisfied
1.	The syllabus reflects current contents.	No. of Teachers	12	06	0	0	0
		Percentage	66.66	33.33	0	0	0
2.	Depth of syllabus.	No. of Teachers	5	11	2	0	0
		Percentage	27.77	61.11	11.11	0	0
	Current syllabus/course content creating interest in the subject.	No. of Teachers	11	5	2	0	0 ~
		Percentage	61.11	27.77	11.11	0	0
	Does course content fulfill the need of students?	No. of Teachers	10	5	3	0	0
	and the second	Percentage	55.55	27.77	16.66	0	0
5.	Reflection of syllabus as balance	No. of Teachers	13	1	3	1	0



	between theory & practical.	Percentage	72.22	5.55	16.66	5.56	0
6.	between industry standards/ current	No. of Teachers	9	4	4	1	0
		Percentage	50	22.22	22.22	5.56	0
7.	Timely possible coverage of syllabus in the mentioned number of hours.	No. of Teachers	11	6	0	1	0
		Percentage	61.11	33.33	0	5.56	0
8.	Your expectation about existing syllabus.	No. of Teachers	10	4	4	0	0
		Percentage	55.55	22.22	22.22	0	0
	Average Percentage=		56.25	29.17	12.5	2.08	0

As per Teachers feedback on Syllabus designed by SPPU. The Students rated as excellent by the average 56.25%, 29.17% as Very Good, 12.5% as good, 2.08% as Satisfied and 0% as Unsatisfied.



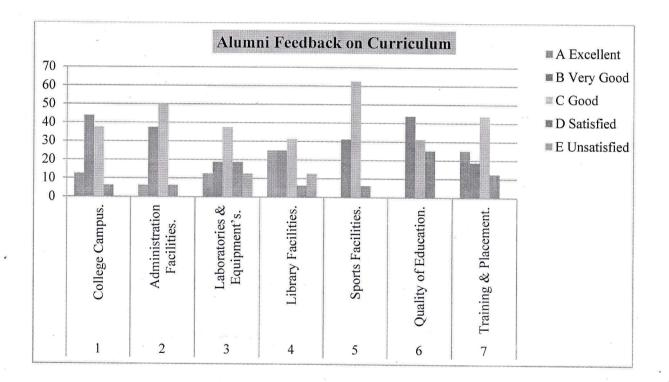
# Alumni Feedback on Curriculum

Our Alumni are significant part of the college. The suggestions were given by the alumni regarding enhancing employability facilities for the students. 16 alumni submitted the feedback forms, which is included in the curriculum mentioned by Savitribai Phule Pune University, Pune. The details of the analysis are as follows:



Que. No.	Parameters	% of Alumni								
		A Excellent	B Very Good	C Good	D Satisfied	E Unsatisfied				
1	College Campus.	12.5	43.75	37.5	6.25	0				
2	Administration Facilities.	6.25	37.5	50	6.25	0				
3	Laboratories & Equipment's.	12.5	18.75	37.5	18.75	12.5				
4	Library Facilities.	25	25	31.25	6.25	12.5				
5	Sports Facilities.	0	31.25	62.5	6.25	0				
6	Quality of Education.	0	43.75	31.25	25	0				
7	Training & Placement.	25	18.75	43.75	12.5	0				
	Average Percentage=	11.61	31.25	41.96	11.61	3.57				

As per Alumni feedback on curriculum designed by SPPU. The Students rated as excellent by the average 11.61%, 31.25% as Very Good, 41.96% as good, 11.61% as Satisfied and 3.57% as Unsatisfied.



# Student Feedback on Teacher

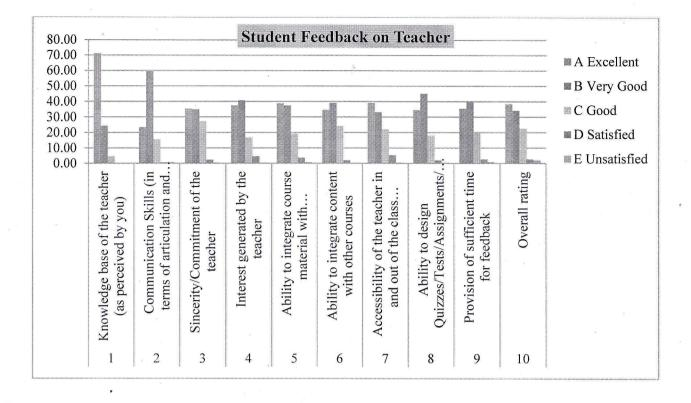
Students are most important stakeholder of Higher Educational System. On the basis of the student's responses. The analysis was done on the basis of the feedback forms, which were submitted by **304** students. The analysis of the student feedback on the teachers are as follows:



Que.		2						
No.	Parameters	% of Students						
		A	В	C	D	E		
		Excellent	Very Good	Good	Satisfied	Unsatisfied		
1	Knowledge base of the teacher (as perceived by you)	71.05	24.34	4.61	0.00	0.00		
2	Communication Skills (in terms of articulation and comprehensibility)	23.36	59.54	15.46	0.66	0.99		
3	Sincerity/Commitment of the teacher	35.20	34.87	27.30	2.30	0.33		
4	Interest generated by the teacher	37.50	40.79	16.78	4.61	0.33		
5	Ability to integrate course material with environment/other issues, to provide a broader perspective	38.82	37.50	19.41	3.62	0.66		
6	Ability to integrate content with other courses	34.54	39.14	24.34	1.97	0.00		
7	Accessibility of the teacher in and out of the class (includes availability of the teacher to motivate further study and discussion outside class)	39.14	33.22	22.04	5.26	0.33		
8	Ability to design Quizzes /Tests /Assignments/Examinations and projects to evaluate students understanding of the course	34.54	45.07	18.09	1.97	0.33		
9	Provision of sufficient time for feedback	35.53	40.46	20.39	2.63	0.99		
10	Overall rating	38.49	34.21	22.70	2.63	1.97		
	Average Percentage=	38.82	38.91	19.11	2.57	0.59		

As per Student's feedback on Teacher an average 38.82% of the Student's rated as excellent, 38.91% as very good, 19.11% as good, 2.57% as satisfied and 0.59% as unsatisfied.







RANGE PAL Karmaveer Kakasaheb Wagh Education Society's Karmaveer Kakasaheb Wagh Arts, Commerce, Science & Computer Science College, Kakasahebnagar, Tal. Niphad, Dist. Nashik-422 308



K.K. Wagh Education Society's K.K. Wagh Arts, Commerce, Science & Computer Science College

Kakasaheb Nagar, Tal:-Niphad, Dist:-Nashik-422308

(02550)257291

principal-seniorknagar@kkwagh.edu.in

<u>www.asck.kkwagh.edu.in</u>

# REPORT OF THE FEEDBACK ANALYSIS DEPARTMENT OF COMPUTER SCIENCE Academic Year 2018-19

The Feedback Analysis reports on the performance of the institution from the various stakeholders.

#### Student feedback on Curriculum:

In Higher Education System Students are the most important Stakeholders. To know the opinions of the students about the Curriculum, our college has collected feedback forms from the Under Graduate students. We have received **202** feedback forms of students on Curriculum. The satisfaction level was 100, regarding the Curriculum designed by Savitribai Phule Pune University, Pune.

#### Alumni Feedback on Curriculum:

Opinion of alumni about College and Curriculum is very valuable. We observed that all alumni have given positive opinion about curriculum designed by SPPU. We appeal our alumni to provide their sincere feedback on curriculum. So we have received **16** alumni Feedback Forms.

#### Student Feedback on Teacher:

All the students said that the teaching ability of the teachers was very good and excellent.100% students were agreed that the college has organized various activities for the overall development of students. We have received total **304** feedback of student on teacher of the college.

#### **Teacher Feedback on Curriculum:**

The college is affiliated to the Savitribai Phule Pune University, Pune and follows the prescribed curriculum. We have received **18** feedback forms of teacher on curriculum to know the suggestions for improvement regarding the syllabus.



Karmaveer Kakasaheb Wagh Education Society's Karmaveer Kakasaheb Wagh Arts, Commerce, Science & Computer Science College, Kakasahebanagar, Tai, Niphad, Dist, Nashik-422 309



K.K. Wagh Arts, Commerce, Science & Computer Science College

Kakasaheb Nagar, Tal:-Niphad, Dist:-Nashik-422308

K.K. Wagh Education Society's

(02550)257291

principal-seniorknagar@kkwagh.edu.in

www.asck.kkwagh.edu.in

# Department of Computer Science Action Taken Report Academic Year 2018-19

The college has a feedback committee in place, and at the conclusion of each academic year, input from employers, professors, alumni, and students are gathered. The committee responsible for feedback gathers, examines, and evaluates the input after it is received. Subsequently, the Principal, and Department Head engaged in discussions before taking the necessary measures. The two steps in this technique are as follows:

### **Analysis of Feedback:**

- 1) A new syllabus is necessary.
- 2) Include computer based practical's
- 3) There is a huge syllabus.
- 4) Projectors are required
- 5) Improve electronics equipment's
- 6) Arrange training and placement cell

### Action taken on Feedback:

The BOS members and members of the syllabus framing committee are promptly informed of the recommendations/suggestions received through the feedback during the restructuring workshop. The college/institution is associated with Pune's Savitribai Phule University. The curriculum developed by the SPPU must be followed by the institute or college. The department at the college level has taken the following steps to close the gaps between curricula and contemporary needs:

- 1) Organized training and placement cell for Students.
- 2) Updated equipment's requires for electronics lab were added in next year budget.
- 3) Needed projectors were added in budget.



Karmaveer Kakasaheb Wagh Education Society's Karmaveer Kakasaheb Wagh Arts, Commerce, Science & Computer Science College. Kakasahebmagar, Tai, Niphad, Dist. Nashik-422 308



(02550)257291

principal-seniorknagar@kkwagh.edu.in

www.asck.kkwagh.edu.in

Ref. : KKWES/senior K. Nagar/409/1/2018

Date: 12-03-2018

To The Chairman Board of Study Computer Science, Savitribai Phule Pune University, Pune

Subject- Suggestion regarding the changes in syllabus of TYBSC Computer Science. Respected sir,

With reference to above mentioned subject the Savitribai Phule Pune University, Pune has implemented new syllabus for TYBSC Computer from academic year 2016-17. In this regard after getting the feedback from the teachers of Computer Science department, some suggestion has been proposed to the said syllabus.

1) Need of some topic related to current issue.

Thanking you,



Yours faithfully,

APAL

Kättiläveer Kakasaheb Wagh Education Societivis Kärmaveer Kakasaheb Wagh Arts, Commerce Science & Computer Science College, Sokasaheanapar, Tal, Niphad, Dist, Mochik-420.305



K.K. Wagh Education Society's

### K.K. Wagh Arts, Commerce, Science & Computer Science College

Kakasaheb Nagar, Tal:-Niphad, Dist:-Nashik-422308

(02550)257291

principal-seniorknagar@kkwagh.edu.in

www.asck.kkwagh.edu.in

# **Science Annual Analysis Report**

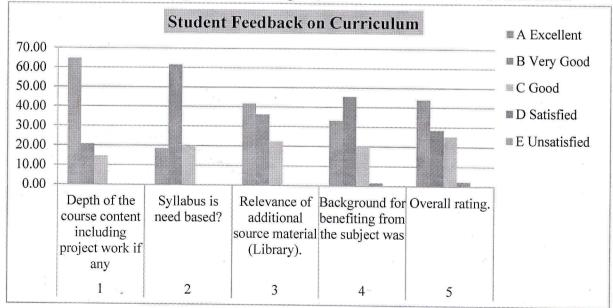
# 2018-2019

### Student Feedback on Curriculum

Student's opinions on the course curriculum as forth by Pune's Savitribai Phule University are gathered. On the basis of the student responses, the analysis was conducted. 130 students in total have provided comments. Here are the specifics:

Que.	Parameters	% of Students						
		Α	В	С	D	E		
		Excellent	Very Good	Good	Satisfied	Unsatisfied		
. 1	Depth of the course content	64.62	20.77	14.62	0.00	0		
	including project work if					а 1		
	any	N						
2	Syllabus is need based?	18.46	61.54	20.00	0.00	0		
3	Relevance of additional	41.54	36.15	22.31	0.00	0		
	source material (Library).							
4	Background for benefiting	33.08	45.38	20.00	1.54	0		
	from the subject was							
5	Overall rating.	43.85	28.46	25.38	2.31	0		
	Average percentage=	40.31	38.46	20.46	0.77	0.00		

As per Student's feedback on Syllabus designed by SPPU an average 40.31% of the Student's rated as excellent, 38.46% as very good, 20.46% as good, 0.77% as satisfied and 0% as unsatisfied.





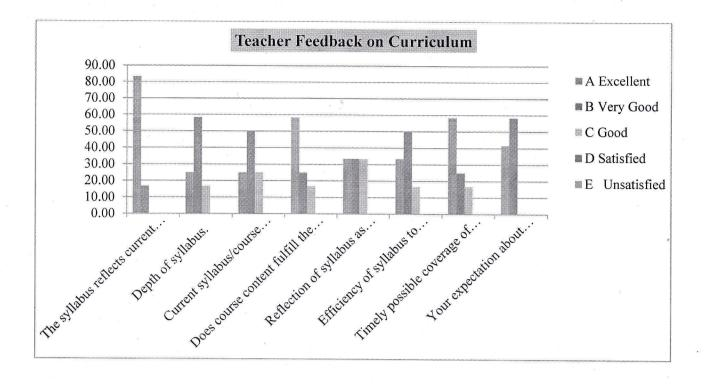
# **Teacher Feedback on Curriculum**

The Teachers are the most important and supported Stakeholders of Higher Education system. The interest and participation of Teacher's at all levels in both internal quality assurance and external quality assurance have to play ideal role. We have collected **12** feedbacks from our Teacher's on Curriculum designed by SPPU, Pune.

Que. No.	Parameters	% of Teacher						
		A Excellent	B Very Good	C Good	D Satisfied	E Unsatisfied		
1	The syllabus reflects current contents.	83.33	16.67	0.00	0.00	0.00		
2	Depth of syllabus.	25.00	58.33	16.67	0.00	0.00		
3	Current syllabus/course content creating interest in the subject.	25.00	50.00	25.00	0.00	0.00		
4	Does course content fulfill the need of students	58.33	25.00	16.67	0.00	0.00		
5	Reflection of syllabus as balance between theory & practical.	33.33	33.33	33.33	0.00	0.00		
6	Efficiency of syllabus to bridge gap between industry standards/ current global scenarios and academics.	33.33	50.00	16.67	0.00	0.00		
7	Timely possible coverage of syllabus in the mentioned number of hours.	58.33	25.00	16.67	0.00	0.00		
8	Your expectation about existing syllabus.	41.67	58.33	0.00	0.00	0.00		
	Average Percentage=	44.79	39.58	15.63	0.00	0.00		

As per Teacher's feedback on Curriculum an average **44.79%** of the Student's rated as excellent, **39.58%** as very good, **15.63%** as good, **0%** as satisfied and **0%** as unsatisfied.





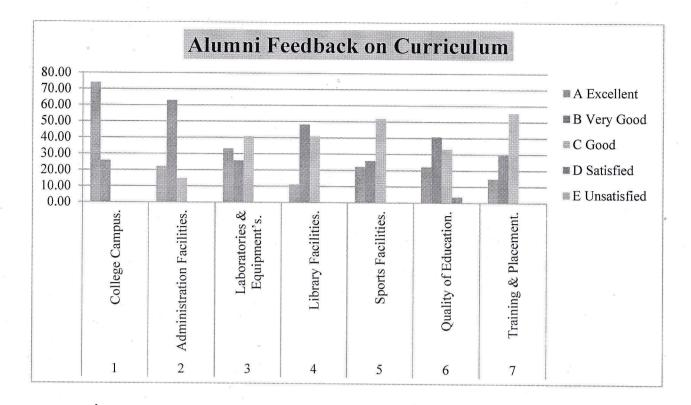
### Alumni Feedback on Curriculum

Our Alumni are significant part of the college. The suggestions were given by the alumni regarding enhancing employability facilities for the students. 27 alumni submitted the feedback forms, which is included in the curriculum mentioned by Savitribai Phule Pune University, Pune. The details of the analysis are as follows:

Que.	Parameters	% of Alumni							
		A	В	С	D	E			
		Excellent	Very Good	Good	Satisfied	Unsatisfied			
1	College Campus.	74.07	25.93	0.00	0.00	0.00			
2	Administration Facilities.	22.22	62.96	14.81	0.00	0.00			
3	Laboratories & Equipment's.	33.33	25.93	40.74	0.00	0.00			
4	Library Facilities.	11.11	48.15	40.74	0.00	0.00			
5	Sports Facilities.	22.22	25.93	51.85	0.00	0.00			
6	Quality of Education.	22.22	40.74	33.33	3.70	0.00			
7	Training & Placement.	14.81	29.63	55.56	0.00	0.00			
2	Average Percentage=	28.57	37.04	33.86	0.53	0.00			

As per Alumni feedback on Curriculum an average 28.57% of the Student's rated as excellent, 37.04% as very good, 33.86% as good, 0.53% as satisfied and 0% as unsatisfied.





# Student Feedback on Teacher

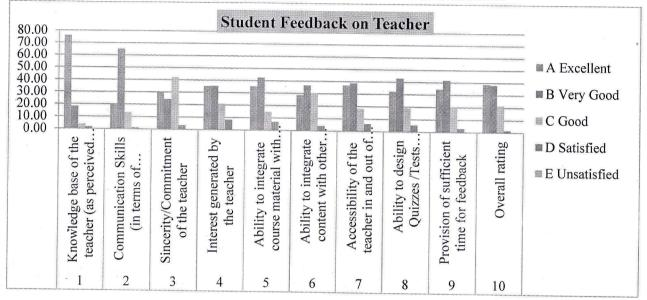
Students are most important stakeholder of higher educational system. On the basis of the student responses, the analysis was conducted. **386** students in total have provided comments. Here are the specifics:

Que.						
No.	Parameters			% of Stu	dents	
		Α	B	С	D	E
			Very			~
		Excellent	Good	Good	Satisfied	Unsatisfied
1	Knowledge base of the teacher (as	75.91	18.13	4.15	1.81	0
	perceived by you)					
2	Communication Skills (in terms of	20.21	65.03	13.47	1.30	0
	articulation and comprehensibility)					
3	Sincerity/Commitment of the teacher	30.05	24.35	42.23	3.37	0
4	Interest generated by the teacher	35.23	35.49	20.98	8.29	0
5	Ability to integrate course material with	35.49	42.49	15.03	6.99	0
	environment/other issues, to provide a		1		0.77	Ū
	broader perspective					
6	Ability to integrate content with other	28.76	36.53	30.57	4.15	0
	courses					
7	Accessibility of the teacher in and out of	37.05	38.60	18.13	6.22	0
. ·	the class (includes availability of the					
	teacher to motivate further study and					
	discussion outside class)					



8	Ability to design Quizzes /Tests /Assignments/Examinations and projects to evaluate students understanding of the course	32.38	43.01	19.17	5.44	0
9	Provision of sufficient time for feedback	34.46	41.71	20.73	3.11	0
10	Overall rating	38.60	38.08	21.50	1.81	0
	Average Percentage=	36.81	38.34	20.60	4.25	0.00

As per Student's feedback on Teacher an average 36.81% of the Student's rated as excellent, 38.34% as very good, 20.60% as good, 4.25% as satisfied and 0% as unsatisfied.





PrincipaPAL

Karmaveer Kakasaheb Wagh Education Society's Karmaveer Kakasaheb Wagh Arts, Commerce, Science & Computer Science College. Kakasaheanagar. Tai, Nonad, Disi, Nashik-422 3(19



K.K. Wagh Arts, Commerce, Science & Computer Science College

Kakasaheb Nagar, Tal:-Niphad, Dist:-Nashik-422308

K.K. Wagh Education Society's

(02550)257291

principal-seniorknagar@kkwagh.edu.in

www.asck.kkwagh.edu.in

# DEPARTMENT OF SCIENCE FEEDBACK ANALYSIS REPORT Academic Year 2018-19

Report of Analysis of Feedback on the academic performance of the institution from the various stakeholders.

#### Student feedback on syllabus:

In Higher Education System Students are the most important Stakeholders to know the opinion of Student about their Curriculum. Our college has collected feedback forms from Under Graduate students. We have received **130** feedbacks from responses from students on Syllabus. The satisfaction level was 100% with the Curriculum designed by Savitribai Phule Pune University, Pune.

#### Alumni Feedback on Curriculum:

Opinion of alumni about College and Curriculum is very valuable. We observed that all alumni have positive opinion about curriculum designed by SPPU. We appeal our alumni to provide their sincere feedback on curriculum so we received total of **27** responses from alumni.

#### Student Feedback on Teacher:

All the students say that teacher knowledge was good and excellent.100% students are agreeing with college organized various kind of activities for overall development of students. We have received total **386** feedback of student on teacher of the college

#### **Teacher Feedback on Curriculum:**

The college is affiliated to the Savitribai Phule Pune University, Pune and follows the prescribed curriculum. We have received **12** feedback forms of teacher on curriculum to know the suggestion for improvement of the syllabus.



Karmaveer Kaka ducation Society's

Karmaveer Kakasaheb Wagh Arts, Commerce, Science & Computer Science College. Kakasahesnagar, Tal. Niphad, Dist. Nashik-422 309.



K.K. Wagh Education Society's K.K. Wagh Arts, Commerce, Science & Computer Science College

Kakasaheb Nagar, Tal:-Niphad, Dist:-Nashik-422308

(02550)257291

principal-seniorknagar@kkwagh.edu.in

www.asck.kkwagh.edu.in

# ACTION TAKEN REPORT ON FEEDBACK Academic Year -2018- 2019

Action Taken Report of Feedback Collected from Different Stakeholders:

Type/Nature of Feedback taken	Total Number of Feedback taken	Suggestion Provided	Action Taken
Student Feedback about Syllabus	130	Student will have Extra Knowledge related to placement	In College Training and placement lecture series was conducted
Student Feedback About Teachers	386	To Improve Teaching Quality Communicative Teaching	Teachers conducted lectures using PPT, ICT tools and Smart boards Oral Intimation given to concern Teachers
Alumni Feedback on curriculum	27	Arrange one more Water Purifier for drinking Water.	New Water Purifier Installed



PrincipalPAL

Karmaveer Kakasaheb Wagh Education Society's Karmaveer Kakasaheb Wagh Arts, Commerce, Science & Computer Science College, Askasabesnagar, Tal. Niphad, Dist. Hashik-422 309



(02550)257291

principal-seniorknagar@kkwagh.edu.in

www.asck.kkwagh.edu.in Date: 14-03 2018

Ref. : KKWES/Senior K. Nagar/412/1/2018

To The Chairman Board of Study Chemistry, Savitribai Phule Pune University, Pune

Subject- Suggestion regarding the changes in syllabus of TYBSC Chemistry.

Respected sir,

With reference to above mentioned subject the Savitribai Phule Pune University, Pune has implemented new syllabus for TYBSC Chemistry from academic year 2016-17. In this regard after getting the feedback from the teachers of chemistry department, some suggestion has been proposed to the said syllabus.

1) Need of some topic related to current issue.

Thanking you,



Yours faithfully,

Karmaveer Kakasaheb Wagh Education Soclety's Karmaveer Kakasaheb Wagh Arts, Commerce, Science & Computer Science College, Masaheshagar, Tal, Nighad, Dist, Haunik 490, and



K.K. Wagh Education Society's

### K.K. Wagh Arts, Commerce, Science & Computer Science College

Kakasaheb Nagar, Tal:-Niphad, Dist:-Nashik-422308

(02550)257291

principal-seniorknagar@kkwagh.edu.in

www.asck.kkwagh.edu.in

# Department of Marathi Annual Analysis Report Academic Year 2018-2019

### **Student Feedback on Curriculum**

In the academic year 2018-2019, the Department of Marathi at gathered feedback from **123** students regarding the course curriculum set forth by Pune's Savitribai Phule University. This analysis report is based on the responses received from these students. The feedback provides insights into their perceptions of various parameters related to the syllabus.

	Parameters								
Que.		% of Students							
No.		2							
		A	B	С	D	E			
			Very						
		Excellent	Good	Good	Satisfied	Unsatisfied			
1	Depth of the course content including project work if any	48.78	46.34	4.87	0	0			
2	Syllabus is need based?	13.08	46.34	42.27	0	0			
3	Relevance of additional source material (Library).	16.26	47.96	30.89	3.25	0			
4	Background for benefiting from the subject was	12.19	46.34	34.14	7.31	0			
5	Overall rating.	34.14	30.08	28.45	7.31	0			
	Average Percentage =	24.89	43.412	28.124	3.574	0			

#### Analysis

The feedback analysis report for the Department of Marathi's syllabus in the academic year 2018-2019, based on responses from 123 students, reveals valuable insights:

1. Depth of course content, including project work, received positive feedback, with 48.78% rating it as excellent and 46.34% as very good.

2. The syllabus's need-based nature was rated favorably, with 46.34% considering it very good, and 42.27% rating it as good.

3. The relevance of additional source material from the library was appreciated, with 47.96% rating it as very good and 30.89% as good.

4. The background needed for benefiting from the subject garnered positive feedback, with 46.34% considering it very good and 34.14% rating it as good.

5. The overall rating of the syllabus was balanced, with 34.14% rating it as excellent and 30.08% as very good. However, 7.31% expressed dissatisfaction.



### Action taken

Following the analysis of student feedback on the Department of Marathi's syllabus for the academic year 2018-2019, several actions have been taken to address the feedback and enhance the curriculum:

1. Enhancing Course Content: The overwhelmingly positive feedback on the depth of course content, including project work, has encouraged us to further enrich the curriculum with more diverse and challenging content to meet students' expectations.

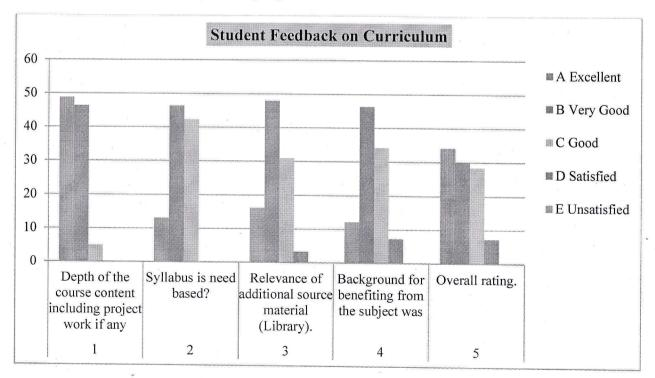
2. Need-Based Syllabus: To make the syllabus even more need-based, efforts have been made to align it closely with industry requirements and the evolving demands of the field.

3. Library Resources: The feedback regarding additional source material from the library has prompted us to expand and update the available resources in the department's library for the benefit of students.

4. Background Requirements: We are working on providing additional support and prerequisites to help students with diverse backgrounds benefit more effectively from the subject matter.

5. Overall Improvement: The department is committed to addressing the concerns of the 7.31% of students who expressed dissatisfaction with the syllabus, through open communication and additional support.

We value the feedback from our students and will continue to make improvements based on their input to ensure a more fulfilling learning experience.





### **Teacher Feedback on Curriculum**

The analysis of teacher feedback on the curriculum highlights some key findings. Teachers generally find the syllabus to be positively reflective of current contents (66.66%) and consider it balanced between theory and practical aspects (66.66%). Additionally, the syllabus is seen as capable of generating interest in the subject (55.55%) and meeting students' needs (55.55%). However, there is room for improvement in terms of bridging the gap between industry standards and academics (22.22%). Teachers generally have high expectations for the existing syllabus (66.66%). Overall, the feedback suggests a positive perception of the curriculum with some areas for enhancement, particularly in aligning with industry standards.

Que. No.	Parameters					
				% of Tea	cher	
		Α	В	C	D	E
		Excellent	Very Good	Good	Satisfied	Unsatisfied
1	The syllabus reflects current contents.	33.33	66.66	22.22	0	0
2	Depth of syllabus.	33.33	44.44	22.22	0	0
3	Current syllabus/course content creating interest in the subject.	33.33	55.55	11.11	0	0
4	Does course content fulfill the need of students?	11.11	55.55	33.33	0	0
5	Reflection of syllabus as balance between theory & practical.	0	66.66	33.33	0	0
6	Efficiency of syllabus to bridge gap between industry standards/ current global scenarios and academics.	22.22	55.55	22.22	0	0
7	Timely possible coverage of syllabus in the mentioned number of hours.	0	66.66	33.33	0	0
8	Your expectation about existing syllabus.	33.33	66.66	0	0	0
	Average Percentage=	20.83	59.71	22.22	0	0

#### Action taken

### Based on the teacher feedback, the following actions have been taken:

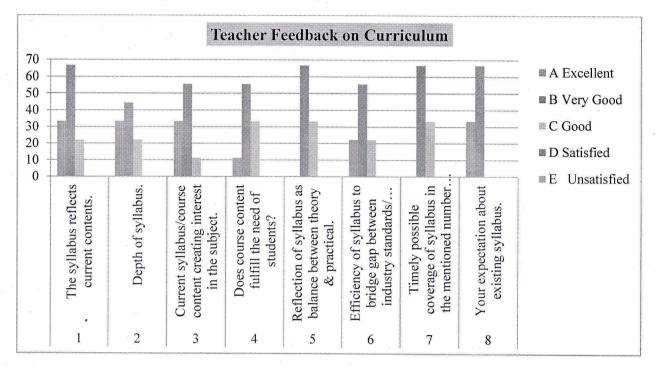
1. Alignment with Industry Standards: Efforts are underway to enhance the curriculum's alignment with current industry standards and global scenarios, ensuring students receive the most relevant education.

2. Timely Syllabus Coverage: Strategies are being implemented to facilitate the timely coverage of the syllabus within the specified hours, improving the overall efficiency of the teaching process.



3. Feedback Integration: Teachers' expectations and suggestions are being incorporated into the curriculum design and revision process to meet their requirements better.

4. Continual Review: The curriculum will undergo regular reviews and updates to ensure it remains current and meets the evolving needs of students and industry standards. These actions aim to refine and optimize the existing curriculum.



### Alumni Feedback on Curriculum

### Analysis:

We highly value our alumni's input, which helps us enhance the employability of our students and our facilities. This report is based on feedback received from 8 alumni regarding the curriculum provided by Savitribai Phule Pune University. The alumni provided insights into various parameters related to our educational offerings and infrastructure. Their feedback will guide us in making improvements and meeting the evolving needs of our students and the industry.

Que. No.	Parameters	% of Alumni							
		A	В	C	D	E			
		Excellent	Very Good	Good	Satisfied	Unsatisfied			
1	College Campus.	3	5	0	0	0			
2	Administration Facilities.	0	2	6	0	0			
3	Laboratories & Equipment's.	0	5	3	0	0			
4	Library Facilities.	1	1	6	0	0			
5	Sports Facilities.	0	2	6	0	0			
6	Quality of Education.	0	5	3	0	0			
7	Training & Placement.	2	4	2	0	0			
2	Average Percentage=	0.86	3.43	3.71	0.00	0.00			



### Action taken:

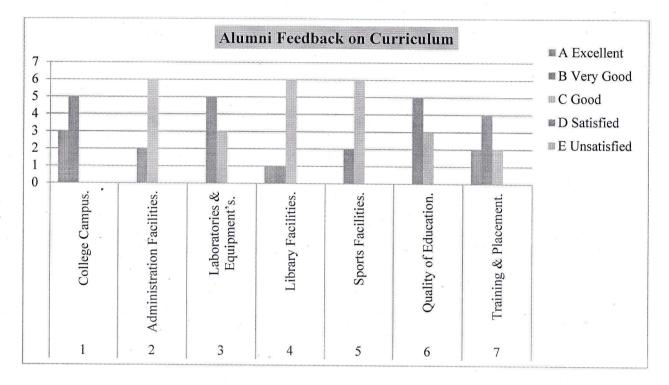
Based on the valuable feedback from our alumni, we have initiated several actions to improve our curriculum and facilities:

1. Enhanced Campus: We're investing in infrastructure development and beautification to provide a more appealing and functional college campus, making it a conductive learning environment.

2. Administrative Improvements: Administrative facilities are being upgraded to streamline processes and enhance efficiency in student services.

3. Library and Laboratory Enhancements: We're investing in the library, laboratories, and equipment to improve their quality and relevance to the curriculum.

4. Training and Placement: We're working on strengthening our training and placement services to better support our students in their career aspirations.



### Student Feedback on Teacher

In the academic year 2018-2019, the Department of Marathi at gathered feedback from **100** students. This analysis report is based on the responses received from these students. The feedback provides insights into their perceptions of various parameters related to the Teacher's.

	Parameters				· · · · · · · · · · · · · · · · · · ·	1. In an
Que.	а 	87 87	(	% of Stud	lents	
No.	a	Α	В	С	D	E
	а 20 т	Excellent	Very Good	Good	Satisfied	Unsatisfied
1	Knowledge base of the teacher (as perceived by you)	55	32	13	0	0
2	Communication Skills (in terms of articulation and comprehensibility)	9	55	36	0	0



	Sincerity/Commitment of the	20	39	41	0	0
3	teacher					
4	Interest generated by the	19	49	32	0	0
	teacher	н				
5	Ability to integrate course					0
	material with	31 -	53	16	0	
	environment/other issues, to					-
	provide a broader perspective			-		
		10	10	40	0	0
6	Ability to integrate content	18	42	40	0	U
	with other courses					
7	Accessibility of the teacher in					
	and out of the class (includes availability of the teacher to	25	46	29	0	0
	motivate further study and	had a I	70	had J	U U	Ň
	discussion outside class)					
8	Ability to design					2
	Quizzes/Tests					
	/Assignments/Examinations	36	39	25	0	0
5	and projects to evaluate					
	students understanding of the	2				
	course					
9	Provision of sufficient time	23	56	21	0	0
	for feedback					
10	Overall rating	19	35	46	0	0
	Average Percentage=	25.5	44.6	29.9	0	0

### Analysis

The analysis of student feedback on the teacher's performance reveals several key insights. Notably, the teacher receives high praise for their knowledge base (87% positive responses) and communication skills (64% positive responses). They also excel in generating interest (68% positive responses) and integrating course material with broader perspectives (84% positive responses). However, there is room for improvement in designing assessments (61% positive responses) and provision of feedback time (79% positive responses). Overall, the teacher receives a favorable rating (54% positive responses) with a few areas for potential enhancement.

#### Action taken

Based on the student feedback, the following actions have been taken:

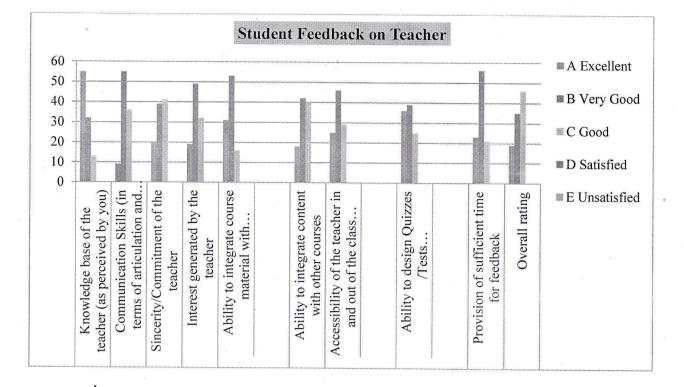
1. Assessment Enhancement: The teacher is undergoing training to improve quiz, test, assignment, and project design to better assess students' understanding of the course.

2. Feedback Time: Efforts are being made to allocate more time for feedback and address student concerns effectively.

3. Continuous Training: The teacher is participating in communication and pedagogical training to enhance articulation and comprehensibility.

4. Integration of Courses: Strategies are being developed to integrate course content with other subjects, providing a more holistic learning experience. These actions aim to build on the teacher's strengths and address areas for improvement.







PRIT incipal

Karmaveer Kakasaheb Wagh Education Society's Karmaveer Kakasaheb Wagh Arts, Commerce, Science & Computer Science College, Nasahebmagar, Tai, Niphad, Dist, Nashik-420 30%



K.K. Wagh Education Society's

# K.K. Wagh Arts, Commerce, Science & Computer Science College

Kakasaheb Nagar, Tal:-Niphad, Dist:-Nashik-422308

(02550)257291

principal-seniorknagar@kkwagh.edu.in

www.asck.kkwagh.edu.in

# Department of Economics Annual Analysis Report Academic Year 2018-2019

Report of Analysis of Feedback on the academic performance and ambience of the institution from various stakeholders: Students Feedback about syllabus: In Higher Education system the students are the most important stakeholders.

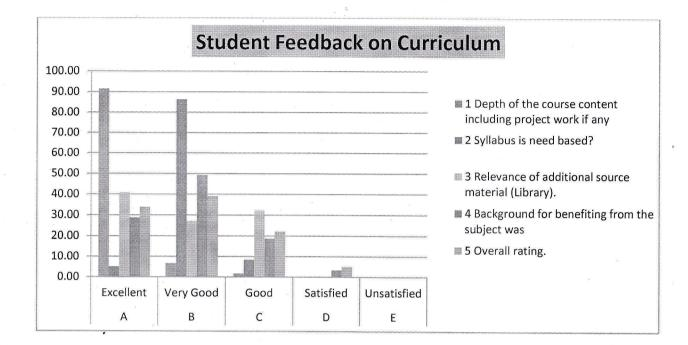
# Student Feedback on Curriculum

To know opinion of students about their curriculum, The Department has collected feedback forms from under graduate students. We have received **59** feedbacks of students on the syllabus of the Economics programs designed by the Savitribai Phule Pune University, Pune.

Que. No.	Parameters	0/ 60/ 1						
		A B C D						
		<b>A</b>	D	C	D	E		
			Very					
		Excellent	Good	Good	Satisfied	Unsatisfied		
	Depth of the course content	91.53	6.78	1.69	0.00	0.00		
1	including project work if any			17	0.00	0.00		
2	Syllabus is need based?	5.08	86.44	8.47	0.00	0.00		
	Relevance of additional	40.68	27.12	32.20	0.00	0.00		
3	source material (Library).			52.20	0.00	0.00		
	Background for benefiting	28.81	49.15	18.64	3.39	0.00		
4	from the subject was		13110	10.04	5.59	0.00		
5	Overall rating.	33.90	38.98	22.03	5.08	0.00		
	Average Percentage=	40.00						
		40.00	41.69	16.61	1.69	0.00		

As per Student's feedback on Syllabus designed by SPPU an average **40.00%** of the Student's rated as excellent, **41.69%** as very good, **16.61%** as good, **1.69%** as satisfied and 0% as unsatisfied. All students are satisfied with the curriculum designed by the Savitribai Phule University, Pune.





### Alumni Feedback on Curriculum

Alumni play an important role in improvement of College and curriculum through feedback. We have received 14 Alumni feedback about College and curriculum.

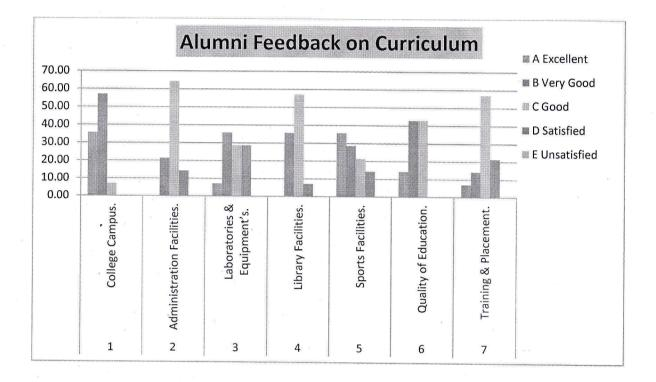
Que.										
No.	Parameters		% of Alumni							
		A	В	С	D	Е				
		Excellent	Very Good	Good	Satisfied	Unsatisfied				
1	College Campus.	35.71	57.14	7.14	0.00	0.00				
2	Administration Facilities.	0.00	21.43	64.29	14.29	0.00				
3	Laboratories &									
	Equipment's.	7.14	35.71	28.57	28.57	0.00				
4	Library Facilities.	0.00	35.71	57.14	7.14	0.00				
5	Sports Facilities.	35.71	28.57	21.43	14.29	0.00				
6	Quality of Education.	14.29	42.86	42.86	0.00	0.00				
7	Training & Placement.	7.14	14.29	57.14	21.43	0.00				
	Average Percentage=	14.29	33.67	39.80	12.24	0.00				

As per Alumni feedback on Curriculum designed by SPPU an average 14.29% of the Student's rated as excellent, 33.67% as very good, 39.80% as good, 12.24% as satisfied and 0% as unsatisfied.



All students are positive response about College infrastructure, facilities and curriculum. Some important suggestions given by Alumni are noted here:

- 1. Improvement of sports facilities.
- 2. Improvement in Class room facilities.
- 3. Organize various competitive Exam Guidance lecture.



# Student Feedback on Teacher

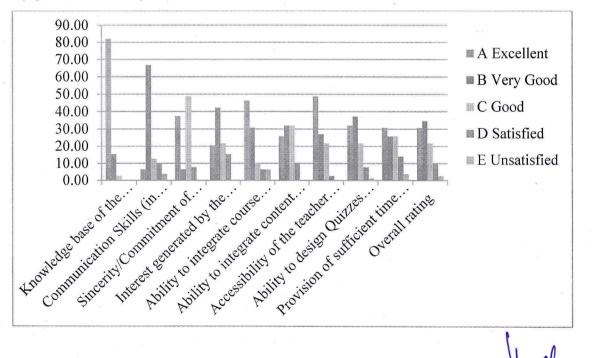
Student-teacher relationship play an important role in both teacher and student experience in higher education and have been found to be linked to Teaching learning process and classroom management. To know the opinion of student about teacher, Department has collected feedback from under graduate students. We have received **59** feedbacks of students on the teacher of Economics.

Que.No.	Parameters	% of Students							
		A	В	С	D	E			
		Excellent	Very Good	Good	Satisfied	Unsatisfied			
1	Knowledge base of the teacher (as perceived by you)	82.05	15.38	2.56	0.00	0.00			
2	Communication Skills (in terms of articulation and comprehensibility)	6.41	66.67	12.82	10.26	3.85			



	Sincerity/Commitment of the	37.18	6.41	48.72	7.69	0.00
3	teacher		n - 1			
	Interest generated by the	20.51	42.31	21.79	15.38	0.00
4	teacher					
	Ability to integrate course	46.15	30.77	10.26	6.41	6.41
	material with environment					
	/other issues, to provide a					
5	broader perspective					
	Ability to integrate content with	25.64	32.05	32.05	10.26	0.00
6	other courses		-			
7	Accessibility of the teacher in and out of the class (includes availability of the teacher to motivate further study and discussion outside class)	48.72	26.92	21.79	2.56	0.00
8	Ability to design Quizzes /Tests /Assignments /Examinations and projects to evaluate students understanding of the course	32.05	37.18	21.79	7.69	1.28
9	Provision of sufficient time for feedback	30.77	25.64	25.64	14.10	3.85
10	Overall rating	30.77	34.62	21.79	10.26	2.56
	Average Percentage=	36.03	31.79	21.92	8.46	1.79

As per Student's feedback on Teacher an average 36.03% of the Student's rated as excellent, 31.79% as very good, 21.92% as good, 8.46% as satisfied and 1.79% as unsatisfied.





Karmaveer Kakasaheb Wagh Education Society's Karmaveer Kakasaheb Wagh Arts, Commerce, Science & Computer Science College. Kakasahebanagar, Tai, Niphad, Dist, Nashik-423498



(02550)257291

principal-seniorknagar@kkwagh.edu.in

() www.asck.kkwagh.edu.in

# Department of English Annual Analysis Report Academic Year 2018-2019

Report of Analysis of Feedback on the academic performance and ambience of the institution from various stakeholders: Students Feedback about syllabus: In Higher Education system the students are the most important stakeholders.

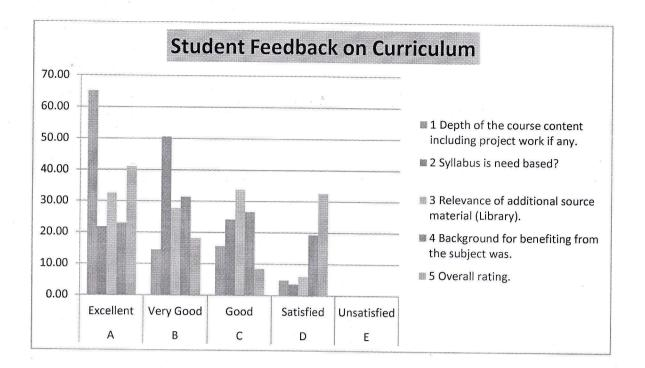
### Student Feedback on Curriculum

To know opinion of students about their curriculum, The Department has collected feedback forms from under graduate students. We have received **83** feedbacks of students on the syllabus of the Economics programs designed by the Savitribai Phule Pune University, Pune.

Que. No.	Parameters	% of Students						
		Α	B	C	D	Е		
		Excellent	Very Good	Good	Satisfied	Unsatisfied		
1	Depth of the course	65.06	14.46	15.66	4.82	0.00		
	content including project work if any.							
2	Syllabus is need based?	21.69	50.60	24.10	3.61	0.00		
3	Relevance of additional source material (Library).	32.53	27.71	33.73	6.02	0.00		
4	Background for benefiting from the subject was.	22.89	31.33	26.51	19.28	0.00		
5	Overall rating.	40.96	18.07	8.43	32.53	0.00		
-	Average Percentage=	36.63	28.43	21.69	13.25	0.00		

As per Student's feedback on Syllabus designed by SPPU an average **36.63**% of the Student's rated as excellent, **28.43**% as very good, **21.69**% as good, **13.25**% as satisfied and 0% as unsatisfied. All students are satisfied with the curriculum designed by the Savitribai Phule University, Pune.





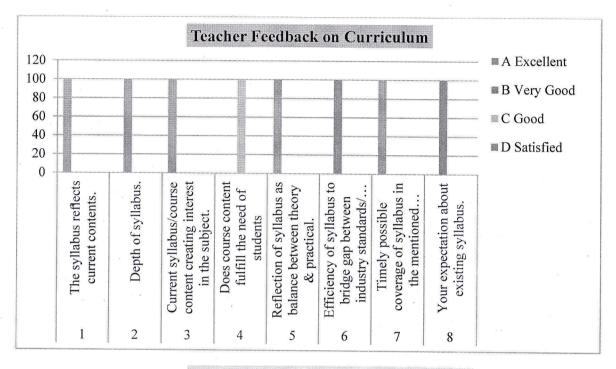
# **Teacher Feedback on Curriculum**

The Teacher's are the most important and supported Stakeholders of Higher Education system. The interest and participation of Teacher's at all levels in both internal quality assurance and external quality assurance have to play ideal role. We have collected 1 feedback from our Teacher's on Curriculum designed by SPPU, Pune.

Que. No.	Parameters	% of Teacher						
		A Excellent	B Very Good	C Good	D Satisfied	E Unsatisfied		
1	The syllabus reflects current contents.	100	0	0	0	0		
2	Depth of syllabus.	0	100	0	0	0		
3	Current syllabus/course content creating interest in the subject.	100	0	0	0	0		
4	Does course content fulfill the need of students	0	0	100	0	0		
5	Reflection of syllabus as balance between theory & practical.	100	0	0	0	0		



6	Efficiency of syllabus to bridge gap between industry standards/ current global scenarios and academics.	0	100	0	0	0
7	Timely possible coverage of syllabus in the mentioned number of hours.	100 -	0	0	0	0
8	Your expectation about existing syllabus.	0	100	0	0	0
	Average Percentage=	50	37.5	12.5	0	0



# Alumni Feedback on Curriculum

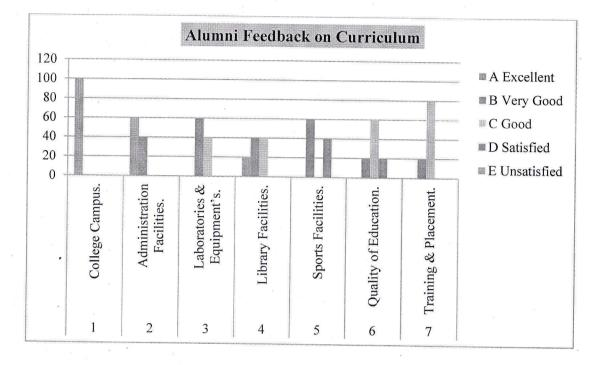
Alumni play an important role in improvement of College and curriculum through feedback. We have received 5 Alumni feedback about College and curriculum.

Que. No.	Parameters			% of Al	umni	
		A Excellent	B Very Good	C Good	D Satisfied	E Unsatisfied
1	College Campus.	100	0	0	0	0
2	Administration Facilities.	60	40	0	0	0
3	Laboratories & Equipment's.	0	60	40	0	0
4	Library Facilities.	20	40	40	0	0
5	Sports Facilities.	0	60 -	0	40	0



					с <sup>1</sup>	
6	Quality of Education.	0	20	60	20	0
7	Training & Placement.	0	20	80	0	0
3	Average Percentage=	25.71	34.29	31.43	8.57	0.00

As per Alumni feedback on Curriculum designed by SPPU an average 25.71% of the Student's rated as excellent, 34.29% as very good, 31.43% as good, 8.57% as satisfied and 0% as unsatisfied.



# Student Feedback on Teacher

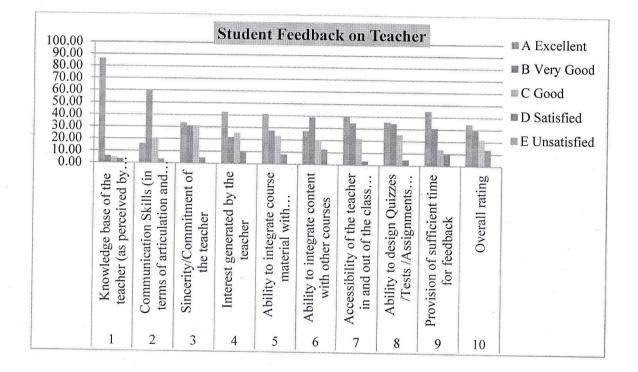
Student-teacher relationship play an important role in both teacher and student experience in higher education and have been found to be linked to Teaching learning process and classroom management. To know the opinion of student about teacher, Department has collected feedback from under graduate students. We have received 87 feedbacks of students on the teacher of English.

Que. No.	Parameters		% of Students					
		Α	В	С	D	Е		
		Excellent	Very Good	Good	Satisfied	Unsatisfied		
1	Knowledge base of the teacher (as perceived by you)	86.21	5.75	4.60	3.45	0.00		
2	Communication Skills (in terms of articulation and comprehensibility)	16.09	59.77	20.69	3.45	0.00		
3	Sincerity/Commitment of the teacher	33.33	31.03	31.03	4.60	0.00		
4	Interest generated by the teacher	42.53	21.84	25.29	10.34	0.00		
5	Ability to integrate course material with environment /other issues, to provide a broader perspective	41.38	27.59	22.99	ss8.05	0.00		



6	Ability to integrate content with other courses	27.59	39.08	20.69	12.64	0.00
7	Accessibility of the teacher in and out of the class (includes availability of the teacher to motivate further study and discussion outside class)	40.23	34.48	21.84	3.45	0.00
8	Ability to design Quizzes /Tests /Assignments /Examinations and projects to evaluate students understanding of the course	35.63	34.48	25.29	4.60	0.00
9	Provision of sufficient time for feedback	44.83	31.03	13.79	10.34	0.00
10	Overall rating	34.48	29.89	21.84	13.79	0.00
	Average Percentage=	40.23	31.49	20.80	7.47	0.00

As per Student's feedback on Teacher an average **40.23**% of the Student's rated as excellent, **31.49**% as very good, **20.80**% as good, **7.47**% as satisfied and **0**% as unsatisfied.



PH

Karmaveer Kakasaheb Wagh Education Society's Karmaveer Kakasaheb Wagh Arts, Commerce, Science & Computer Science College, Stasahepnagar, Tal, Niphad, Dist, Nashik-422 309



### K.K. Wagh Education Society's K.K. Wagh Arts, Commerce, Science & Computer Science College

# Kakasaheb Nagar, Tal:-Niphad, Dist:-Nashik-422308

(02550)257291

🙊 principal-seniorknagar@kkwagh.edu.in 🤤

www.asck.kkwagh.edu.in

### **Department of English**

Academic Year 2018-2019

### Action taken Report on Feedback

Report of Analysis of Feedback on the academic performance for the institution from the various stakeholder as follows:

#### Student feedback about syllabus:

In higher education system the students are the most important stakeholder. To know the opinion of students about their curriculum, college has taken offline feedback forms from the students. We have received 93 offline feedbacks from students on the syllabus designed by the Savitribai Phule Pune University, Pune.

No student is unsatisfied with the syllabus designed by the Savitribai Phule Pune University, Pune.

#### Student Feedback about Teacher:

Student – Teacher relationship plays an important role in both i.e. experience of teacher and student and has been found to be linked to learning and classroom. To know the opinion of the student about teacher, college has taken offline feedbacks from the students. We have received 87 feedbacks from students on teacher of the college. Students say that teaching of their teacher was always effective; some students suggested giving additional information regarding the course after graduation.

#### Teacher Feedback about curriculum:

The college is affiliated to the Savitribai Phule Pune University, Pune and follows the prescribed curriculum. We have received 1 feedback of teacher on curriculum to know the betterment of curriculum & improvement of the syllabus.

#### Alumni Feedback about Curriculum:

Opinion of alumni about the college and curriculum is valuable for the college. It heightens the rank for improvement in facilities for students. We have received total of 5 alumni feedbacks. We observe that nearly all alumni have positive opinion about the curriculum designed by Savitribai Phule Pune University, Pune.



PRINCIPAL Karmaveer Kakasaheb Wagh Education Society's Karmaveer Kakasaheb Wagh Arts, Commerce, Science & Computer Science College. Science & Computer Science College.



K.K. Wagh Arts, Commerce, Science & Computer Science College

Kakasaheb Nagar, Tal:-Niphad, Dist:-Nashik-422308

(02550)257291

principal-seniorknagar@kkwagh.edu.in

www.asck.kkwagh.edu.in

# **Department of English**

Academic Year 2018-2019

# Action taken Report on Feedback

Report of Analysis of Feedback on the academic performance of the institution from the various stakeholders.

Type / Nature of feedback taken	Total Numbers of Feedbacks taken	Suggestion provided	Action taken
Student feedback on syllabus	93	Provision of reference books & requirement of new syllabus	Reference books were provided
Student feedback on Teacher	87	Conduction of Expert lectures & communication skill development	Expert lectures & communication skill development programmers were arranged in academic year 2019-20
Teachers feedback on curriculum	01	Organization of induction programs & faculty development programmers for teaching staff.	College organized faculty development program for teaching staff.
Alumni Feedback on curriculum	05	Improvement in classroom facility.	Renovation of classrooms was implemented



PrPrincipal

Sarmaveer Kakasaheb Wagh Education Society's Karmaveer Kakasaheb Wagh Arts, Commerce, Science & Computer Science College.
Skasabeshagar, Tal. Niphad. Dist. Nashik-422 308



K.K. Wagh Education Society's K.K. Wagh Arts, Commerce, Science & Computer Science College Kakasaheb Nagar, Tai:-Niphad, Dist:-Nashik-422308

(02550)257291

principal-seniorknagar@kkwagh.edu.in

www.asck.kkwagh.edu.in

# Department of Commerce Annual Analysis Report Academic Year 2018-2019

Report of Analysis of Feedback on the academic performance and ambience of the institution from various stakeholders: Students Feedback about syllabus: In Higher Education system the students are the most important stakeholders.

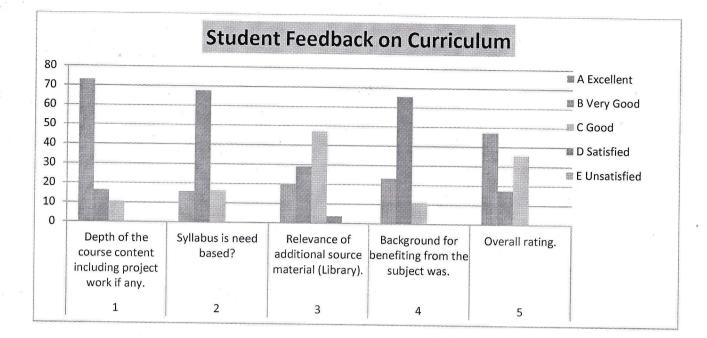
#### Student Feedback on Curriculum

To know opinion of students about their curriculum, The Department has collected feedback forms from under graduate students. We have received 189 feedbacks of students on the syllabus of the Commerce programs designed by the Savitribai Phule Pune University, Pune.

Que.	Parameters					
No.				% of Stu	dents	
		Α	В	С	D	Е
0 8 1	4 × 5		Very		, s	
		Excellent	Good	Good	Satisfied	Unsatisfied
1	Depth of the course				* B	2
5 a <sup>b</sup> i	content including	73.01	16.4	10.58		
	project work if any.				1	
2	Syllabus is need based?	15.87	67.72	16.4		
3	<b>Relevance of additional</b>	12				
	source material	20.1	29.1	47.08	3.7	
	(Library).					
4	<b>Background for</b>		1			
	benefiting from the	23.28	65.6	11.11		
	subject was.					18
5	Overall rating.	47.08	17.46	35.44	ace too	
	Average Percentage=	35.87	39.26	24.12	0.74	0.00

As per Student's feedback on Syllabus designed by SPPU an average **35.87%** of the Student's rated as excellent, **39.26%** as very good, **24.12%** as good, **0.74%** as satisfied and 0% as unsatisfied.

18 CC



# **Teacher Feedback on Curriculum**

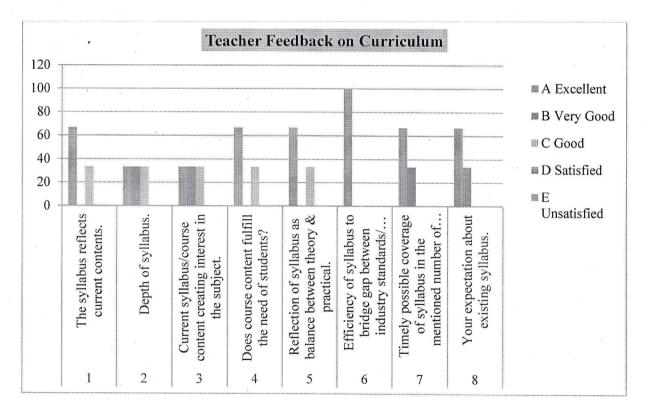
The Teachers are the most important and supported Stakeholders of Higher Education system. The interest and participation of Teacher's at all levels in both internal quality assurance and external quality assurance have to play ideal role. We have collected **3** feedbacks from our Teacher's on Curriculum designed by SPPU, Pune.

					% of Tea	cher	
Que. No.	Parameters		A Excellent	B Very Good	C Good	D Satisfied	E Unsatisfied
	The syllabus reflects current contents.	No. of Teachers	02	-	01		
,		Percentage	66.66	895.00X	33.33		
2.	Depth of syllabus.	No. of Teachers	01	01	01		
		Percentage	33.33	33.33	33.33		
3.	Current syllabus/course content creating interest in the subject.	No. of Teachers	01	01	01		
		Percentage	33.33	33.33	33.33		
	Does course content fulfill the need of students?	No. of Teachers	02	800 669	01		
		Percentage	66.66	WG 600	33.33		
5.	Reflection of syllabus as balance	No. of Teachers	02		01		



	between theory & practical.	Percentage	66.66		33.33		
6.	Efficiency of syllabus to bridge gap between industry standards/ current	No. of Teachers	03				
	global scenarios and academics.	Percentage	100				
7.	Timely possible coverage of syllabus in the mentioned number of hours.	No. of Teachers	02	01		*	
	· .	Percentage	66.66	33.33			
8.	Your expectation about existing syllabus.	No. of Teachers	02	01			
		Percentage	66.66	33.33			
	Average Percentage=		62.50	16.67	20.83	0.00	0.00

As per Teacher's feedback on Curriculum an average 62.50% of the Student's rated as excellent, 20.83% as very good, 20.83% as good, 0% as satisfied and 0% as unsatisfied.



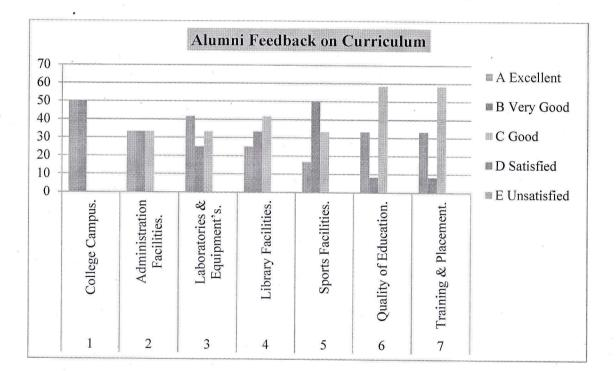
#### Alumni Feedback on Curriculum

Alumni play an important role in improvement of College and curriculum through feedback. We have received 12 Alumni feedback about College and curriculum.



Que. No.	Parameters	% of Alumni							
110.		A	В	C OF AIU	D D	E			
		Excellent	Very Good	Good	Satisfied	Unsatisfied			
1	College Campus.	50	50		100 566				
2	Administration Facilities.	33.33	33.33	33.33	200 200				
3	Laboratories & Equipment's.	41.66	25	33.33					
4	Library Facilities.	25	33.33	41.66					
5	Sports Facilities.	16.66	50	33.33					
6	Quality of Education.	33.33	8.33	58.33					
7	Training & Placement.	33.33	8.33	58.33					
	Average Percentage=	33.33	29.76	36.9014	0	0			

As per Alumni feedback on Curriculum designed by SPPU an average 33.33% of the Student's rated as excellent, 29.76% as very good, 36.90% as good, 0% as satisfied and 0% as unsatisfied.



#### **Student Feedback on Teacher**


Student-teacher relationship play an important role in both teacher and student experience in higher education and have been found to be linked to Teaching learning process and classroom management. To know the opinion of student about teacher, Department has collected feedback from under graduate students. We have received 72 feedbacks of students on the teacher of Commerce.



Que.	Parameters					
No.	*			% of Stuc	lents	
		Α	В	C	D	E
			Very			
141		Excellent	Good	Good	Satisfied	Unsatisfied
1	Knowledge base of the teacher	97.22	1.38	80 100	1.38	
	(as perceived by you).	J T & June June	1.00		1,50	
2	Communication Skills (in terms					
-	of articulation and comprehensibility).	69.44	5.55	18.05	5.55	
3	Sincerity/Commitment of the teacher.	75	5.55	8.33	8.33	2.77
4	Interest generated by the teacher.	76.38	9.72	6.94	6.94	
5	Ability to integrate course material with environment/other issues, to provide a broader perspective.	79.16	8.33	5.55	5.55	1.38
6	Ability to integrate content with other courses.	75	4.16	8.33	2.77	6.94
7	Accessibility of the teacher in and out of the class (includes availability of the teacher to motivate further study and discussion outside class).	79.16	12.5	4.16	4.16	
8	Ability to design Quizzes /Tests/ Assignments/ Examinations and projects to evaluate students understanding of the course.	75	9.72	5.55	4.16	5.55
9	Provision of sufficient time for feedback.	75	6.94	6.94	8.33	2.77
10	Overall rating	73.61	6.94	2.77	9.72	6.94
	Average Percentage=	77.497	7.079	6.662	5.689	2.635

As per Student's feedback on Teacher an average **77.497%** of the Student's rated as excellent, **7.079%** as very good, **6.662%** as good, **5.689%** as satisfied and **2.635%** as unsatisfied.







Karmaveer Kakasaheb Wagh Education Society's Karmaveer Kakasaheb Wagh Arts, Commerce, Science & Computer Science College, Kakasahebnagar, Tai, Niphad, Dist, Nashik-422, 308



K.K. Wagh Education Society's K.K. Wagh Arts, Commerce, Science & Computer Science College Kakasaheb Nagar, Tal:-Niphad, Dist:-Nashik-422308

(02550)257291

principal-seniorknagar@kkwagh.edu.in

www.asck.kkwagh.edu.in

#### Academic Year 2018-2019

#### **Department of Commerce**

#### **Feedback Analysis Annual Report**

During the academic year 2018-19 our college collects feedback form from the students on syllabus, on teacher and alumni feedback on curriculum. To know the opinion of students about their syllabus, department has collected offline feedback form from the students. We have received total 189 offline feedbacks on syllabus. 73% students are satisfied with the syllabus design by the SPPU.

Department collected 72 offline feedbacks from students on teacher.

All students are satisfied with syllabus and teaching of the teachers. The college is affiliated to the Savitribai Phule Pune University, Pune and follows the prescribed curriculum. We have received 03 feedback form of teacher on curriculum to know the suggestion for improvement of the syllabus. Alumni are the most valuable part of our department so its opinion is also most important. They provide us the improvement in facilities and versatility of our student. We have received total 12 Alumni's offline feedback. More than 33% students feel proud with department. 30% students are agreeing with departmental activities for holistic development of student. All alumni have acclamation about curriculum designed by Savitribai Phule Pune University.

Some suggestion is given by different stakeholders about extra lectures, assignments, solving problems and proper parking facilities.



Karmaveer Kakasaheb Wagh Education Society's Karmaveer Kakasaheb Wagh Arts, Commerce, Science & Computer Science College, Kakasahesinagar, Tal. Niphad, Dist. Nashik-422 308



K.K. Wagh Education Society's K.K. Wagh Arts, Commerce, Science & Computer Science College

Kakasaheb Nagar, Tal:-Niphad, Dist:-Nashik-422308

(02550)257291

principal-seniorknagar@kkwagh.edu.in

www.asck.kkwagh.edu.in

#### Academic Year 2018-2019

### **Department of Commerce**

### Action taken Report on Feedback

Action taken report on feedback collected from different stakeholders:

Type / Nature of feedback taken	Total Number of Feedback taken	Suggestion provided	Action taken
Student feedback on	189	Take Extra Activities	Students participating
syllabus	a	other than Syllabus	in NSS, SWO
			activities.
Student feedback on	72	All Teachers	Principal Orally
Teacher		Teaching very Good,	Appreciate to all
	8	but give extra	Teachers and give
×	9 V	Assignments and	Suggestion for extra
		Solving Problems.	Assignments and
	e e pr		Solving Problems
Teachers feedback on	03	Need of Some Topic	Communicated to
curriculum	а. С	Related to Current	BOS for Revision Of
		Issue.	Syllabus
Alumni Feedback on	12	Proper parking	Parking Facility
curriculum		Facility is not	Provided
	·	Available	



P

Karmaveer Kakasaheb Wagh Education Society's Karmaveer Kakasaheb Wagh Arts, Commerce, Science & Computer Science College, Kakasabebhagar, Tal, Niphad, Dist, Nashik-422 305



K.K. Wagh Education Society's K.K. Wagh Arts, Commerce, Science & Computer Science College

Kakasaheb Nagar, Tal:-Niphad, Dist:-Nashik-422308

(02550)257291

principal-seniorknagar@kkwagh.edu.in

www.asck.kkwagh.edu.in

# Department of Geography Annual Analysis Report Academic Year 2018-2019

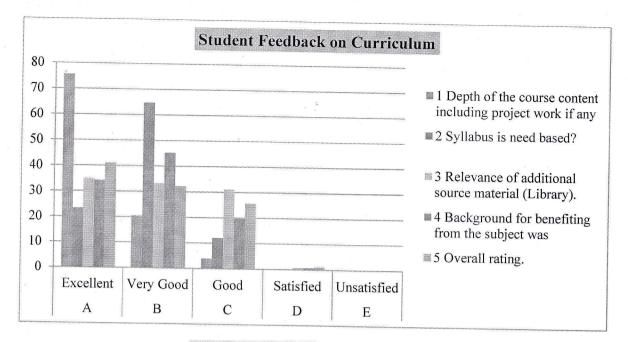
Report of Analysis of Feedback on the academic performance and ambience of the institution from various stakeholders: Students Feedback about syllabus: In Higher Education system the students are the most important stakeholders.

#### Student Feedback on Curriculum

To know opinion of students about their curriculum, The Department has collected feedback forms from under graduate students. We have received 283 feedbacks of students on the syllabus of the Commerce programs designed by the Savitribai Phule Pune University, Pune.

Que. No.	Parameters	% of Students					
		A	В	C	D	E	
		Excellent	Very Good	Good	Satisfied	Unsatisfied	
1	Depth of the course content including project work if any	75.62	20.49	3.89	0	0	
2	Syllabus is need based?	23.32	64.66	12.01	0	0	
3	Relevance of additional source material (Library).	34.98	33.22	31.1	0.71	0	
4	Background for benefiting from the subject was	34.28	45.23	19.79	0.71	0	
5	Overall rating.	40.99	32.16	25.8	1.06	0	
	Average Percentage=	41.84	39.15	18.52	0.50	0.00	



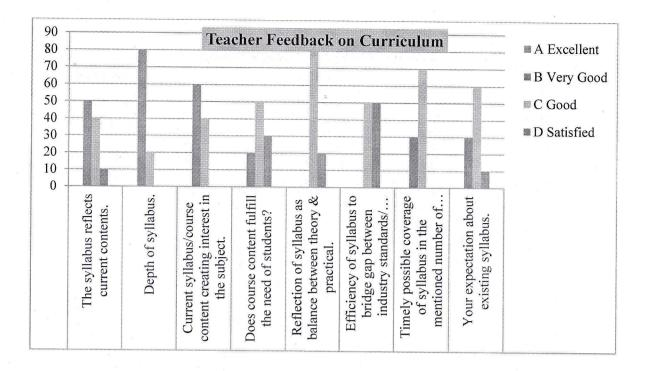


# **Teacher Feedback on Curriculum**

The Teacher's are the most important and supported Stakeholders of Higher Education system. The interest and participation of Teacher's at all levels in both internal quality assurance and external quality assurance have to play ideal role. We have collected 10 feedbacks from our Teacher's on Curriculum designed by SPPU, Pune.

Que. No.	Parameters					
			1	% of Tea	cher	
		A	В	C	D	Е
		Excellent	Very Good	Good	Satisfied	Unsatisfied
1	The syllabus reflects current contents.	0	50	40	10	0
2	Depth of syllabus.	0	80	20	0	0
3	Current syllabus/course content creating interest in the subject.	0	60	40	0	0
. 4	Does course content fulfill the need of students?	0	20	50	30	0
5	Reflection of syllabus as balance between theory & practical.	0	0	80	20	0
6	Efficiency of syllabus to bridge gap between industry standards/ current global scenarios and academics.	0	0			
7	Timely possible coverage of syllabus in the mentioned number of hours.	0	5. 	50	50	0
8	Your expectation about existing syllabus.	0	30	70 60	0	0
	Average Percentage=	0	33.75	51.25	15	0



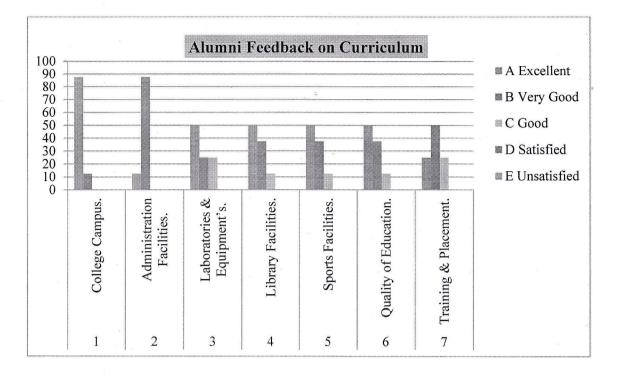


# Alumni Feedback on Curriculum

Alumni play an important role in improvement of College and curriculum through feedback. We have received 8 Alumni feedback about College and curriculum.

Que. No.	Parameter	% of Alumni							
		A	В	C	D	Е			
		Excellent	Very Good	Good	Satisfied	Unsatisfied			
1	College Campus.	87.5	12.5	0	0	0			
2	Administration Facilities.	12.5	87.5	0	0	0			
3	Laboratories & Equipment's.	50	25	25	0	0			
4	Library Facilities.	50	37.5	12.5	0	0			
5	Sports Facilities.	50	37.5	12.5	0	0			
6	Quality of Education.	50	37.5	12.5	0	0			
7	Training & Placement.	25	50	25	0	0			
	Average Percentage=	46.43	41.07	12.50	0.00	0.00			





### Student Feedback on Teacher

Student-teacher relationship plays an important role in both teacher and student experience in higher education and have been found to be linked to Teaching learning process and classroom management. To know the opinion of student about teacher, Department has collected 341 feedbacks from under graduate students. We have received feedbacks of students on the teacher of Geography.

Que. No.	Parameters		2	% of Stud	lents	
		Α	B	С	D	E
		Excellent	Very Good	Good	Satisfied	Unsatisfied
1	Knowledge base of the teacher (as perceived by you)	80.65	16.13	2.93	0.29	0
2	Communication Skills (in terms of articulation and comprehensibility)	25.22	64.52	9.68	0.59	0
3	Sincerity/Commitment of the teacher	39.59	26.1	32.26	2.05	0
4	Interest generated by the teacher	36.36	41.06	17.3	5.28	0
5	Ability to integrate course material with environment/other issues, to provide a broader perspective	42.82	37.54	15.25	4.4	0 .
6	Ability to integrate content with other courses	37.54	41.94	19.35	1.17	0
7	Accessibility of the teacher in and out of the class (includes availability of the teacher to motivate further study and discussion outside class)	42.23	36.07	18.48	3.23	0

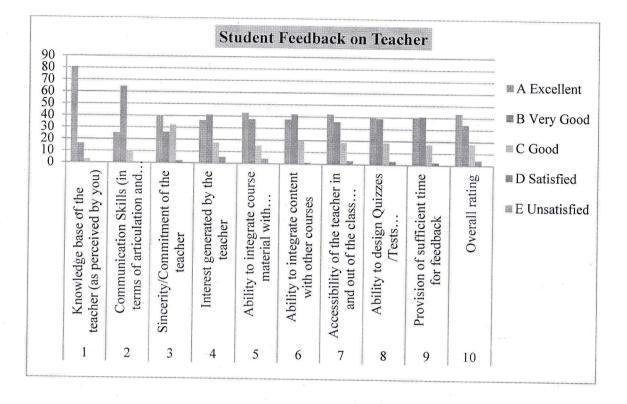


	경험철 방법이 가격 전문을 얻을 수 있는 것 같아. 이가 가지 않는 것 같아.		1967			
	Ability to design Quizzes /Tests /Assignments/Examinations and projects	39.59	39	18.48	2.93	0
	to evaluate students understanding of			1		
8	the course					
9	Provision of sufficient time for feedback	-39.59	40.76	17.3	2.35	0
10	Overall rating	43.4	34.31	17.89	4.4	0
	Average Percentage=	42.70	37.74	16.89	2.67	0.00

I

I

As per Student's feedback on Teacher an average 42.70% of the Student's rated as excellent, 37.74% as very good, 16.89% as good, 2.67% as satisfied and 0% as unsatisfied.





Princi AL.

Maveer Kakasaheb Wagh Education Society's Marmaveer Kakasaheb Wagh Arts, Commerce Science & Computer Science College, Kakasahebnagar, Tai, Niphad, Dist, Nashik-422 309



K.K. Wagh Arts, Commerce, Science & Computer Science College

Kakasaheb Nagar, Tal:-Niphad, Dist:-Nashik-422308

(02550)257291

principal-seniorknagar@kkwagh.edu.in

www.asck.kkwagh.edu.in

### Academic Year-2018-19 DEPARTMENT OF GEOGRAPHY FEEDBACK ANALYSIS REPORT

Report of Analysis of Feedback on the academic performance of the institution from the various stakeholders.

#### Student feedback on syllabus:

Students are the most significant stakeholders in the higher education system when it comes to acquiring knowledge what they think about their curriculum. Undergraduate students' feedback forms have been gathered by our college. 283 student comment forms regarding the syllabus have been received. The curriculum designed by Savitribai Phule Pune University, Pune, has been evaluated as 100% appropriate.

#### Alumni Feedback on Curriculum:

Alumni opinions on curriculum and colleges are quite valuable. We noticed that every alumnus had a favorable assessment of the curriculum created by SPPU. We requested our graduates to give us their genuine views on the program, and as a result, we received 8 forms with their feedback.

#### Student Feedback on Teacher:

Every student reports that the teacher's knowledge was excellent. All students agree that the institution should organize several kinds of activities for their overall progress. There have been 341 student feedback of the college teacher that we have received.

#### **Teacher Feedback on Curriculum:**

The college adheres to the set curriculum and shares an affiliation with Savitribai Phule Pune University Pune. We received 10 teacher feedback forms regarding the curriculum, requesting for suggestions regarding how to make the syllabus richer.



Karmaveer Kakasaheb Wagh Education Society's Karmaveer Kakasaheb Wagh Arts Consistence, Science & Computer



K.K. Wagh Arts, Commerce, Science & Computer Science College

Kakasaheb Nagar, Tal:-Niphad, Dist:-Nashik-422308

(02550)257291

principal-seniorknagar@kkwagh.edu.in

www.asck.kkwagh.edu.in

### ACTION TAKEN REPORT ON FEEDBACK Academic Year -2018-19

Action Taken Report of Feedback Collected from Different Stakeholders:

Type/Nature of Feedback taken	Total Number of Feedback taken	Suggestion Provided	Action Taken
Student Feedback about Syllabus	283	-	-
Student Feedback About Teachers	341	To use updated Teaching Aids.	College Informed institute to give permission to purchase New Teaching Aids
Alumni Feedback on curriculum	8	To start Canteen Facility	College Informed institute to start Canteen Facility



PIP

armaveer Kakasaheb Wagh Arts, Commerce, Karmaveer Kakasaheb Wagh Arts, Commerce, Science & Computer Science College. Science Tal, Ninhad, Dire



# 1.4.1

# Sample Feedback Form AY-2019-20



K.K. Wagh Arts, Commerce, Science & Computer Science College

Kakasaheb Nagar, Tal:-Niphad, Dist:-Nashik-4222308

02550)257291

principal-seniorknagar@kkwagh.edu.in

www.asck.kkwagh.edu.in

# Student Feedback on Syllabus

# Year 2018-2019

Name of the Subject: <u>computer</u> <u>Class</u>: <u>SYBCS</u>

Que. No.	Parameters	A Excellent	B Very Good	1	D Satisfied	E Unsatisfied
	Depth of the course content including project work if any	$\checkmark$	8		-	
•2.	Syllabus is need based?	i.	$\checkmark$			
3.	Relevance of additional source material (Library).			~		
4.	Background for benefiting from the subject was		V		1	
(	Overall rating.			$\sim$	1	. 6

# Feedback



K.K. Wagh Arts, Commerce, Science & Computer Science College

Kakasaheb Nagar, Tal:-Niphad, Dist:-Nashik-4222308

(02550)257291

principal-seniorknagar@kkwagh.edu.in

www.asck.kkwagh.edu.in

# Teachers Feedback on Curriculum Year 2018-2019

Prof. Sheetal & Jagtap
ss.jagtap@kkwagh.edu.in
9623551570
Computer Science
Computer - TY - C.G.

#### Feedback

Que		A	В	C	D	E
No	Parameters	Excellent	Very Good	Good	Satisfied	Unsatisfied
1.	The syllabus reflects current contents.	V			5 10	
2.	Depth of syllabus.		V			
3.	Current syllabus/course content creating interest in the subject.	~				
4.	Does course content fulfill the need of students.		V	1. S.S.	-	
5.	Reflection of syllabus as balance between theory & practical.	~				
6:	Efficiency of syllabus to bridge gap between industry standards/ current global scenarios and academics.	-			n a	
7.	Timely possible coverage of syllabus in the mentioned number of hours.		~			
8.	Your expectation about existing syllabus.		V			

should be

hanged.

Any other Suggestions:

Alabus

**Teacher Signature** 



K.K. Wagh Arts, Commerce, Science & Computer Science College

Kakasaheb Nagar, Tal:-Niphad, Dist:-Nashik-4222308

6 (02550)257291

principal-seniorknagar@kkwagh.edu.in

www.asck.kkwagh.edu.in

### Alumni Feedback on Curriculum

### Year 2018 - 2019

Name of Alumni:	Lokhande swatt somnath.
Gender:	Female.
Department:	computer science
Admitted Year:	2016-2017
Passing Year:	2018-2019
Post Graduation:	At home
Contact Number:	8411968633

### Feedback

Que. No.	Parameters	A Excellent	B Very Good	C Good	D Satisfied	E Unsatisfied
1.	College Campus.		$\overline{\mathbf{v}}$			
2.	Administration Facilities.			V		
3.	Laboratories & Equipment's.	V				
· · · · · · · · · · · · · · · · · · ·	Library Facilities.		V		5	
5.	Sports Facilities.			1	3	
6.	Quality of Education.		0			
7.	Training & Placement.	~			V	

Any other suggestion:

They are need of Training and placement.

K.K. Wagh Arts, Commerce, Science & Computer Science College

S Kakasaheb Nagar, Tal:-Niphad, Dist:-Nashik-4222308

(02550)257291

56)

principal-seniorknagar@kkwagh.edu.in 💮 www.asck.kkwagh.edu.in

# **Student Feedback Form (on Teacher)**

# Year 20 - 20

Department:	Compute - science
Class:	Fr.Bas.
Subject:	computer.
Name of the Teacher:	orof S. p. phister

# Feedback

Que. No.	Parameters	A Excellent	B Very Good	C Good	D Satisfied	E Unsatisfied
1.	Knowledge base of the teacher (as perceived by you).		$\sim$			
2.	Communication Skills (in terms of articulation and comprehensibility).		~		e a	
3.	Sincerity/Commitment of the teacher.			~		
4.	Interest generated by the teacher.		$\sim$		м.	
5.	Ability to integrate course material with environment/other issues, to provide a broader perspective.		2			5
, <del>6</del> .	Ability to integrate content with other courses.		-			-
7.	Accessibility of the teacher in and out of the class (includes availability of the teacher to motivate further study and discussion outside class).		-			
	Ability to design Quizzes/Tests/Assignments/Examinations and projects to evaluate students understanding of the course.		~			i.
9.	Provision of sufficient time for feedback.		2			
10.	Overall rating.		~			